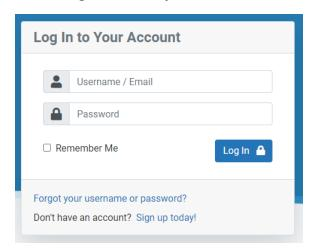
## <u>Directions to purchase a replacement power adapter for student Chromebooks:</u>

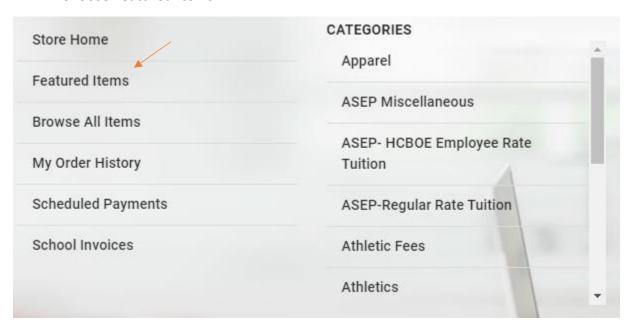
- Log onto the myschoolbucks.com website.



- Click on the School Store tab at the top.

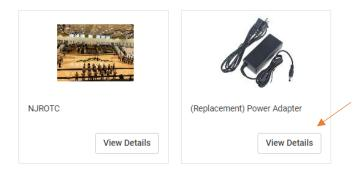


Choose Featured Items.

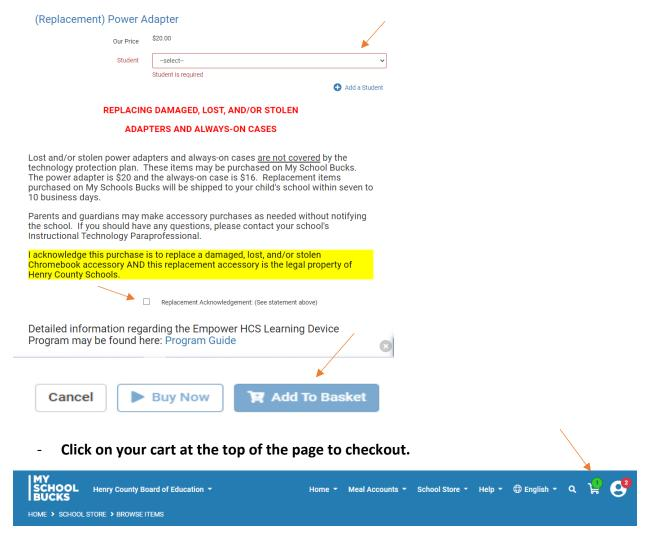


- Scroll down the page to see (Replacement) Power Adapter and click View Details.

## Featured Items



 Click the down arrow to select your Student's name, check the box to acknowledge the statement and then Add to Basket.



 Once you have purchased the replacement power adapter, it will be ordered and delivered to the school for your student.